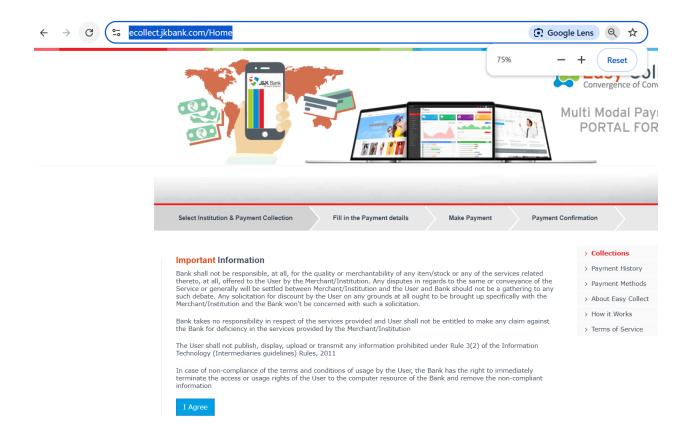
STEPS TO PAY ADMISSION FEE FOR NON-CUET CANDIDATES

Step 1: Visit J&K Bank easy collect portal, by clicking on https://ecollect.jkbank.com/Home



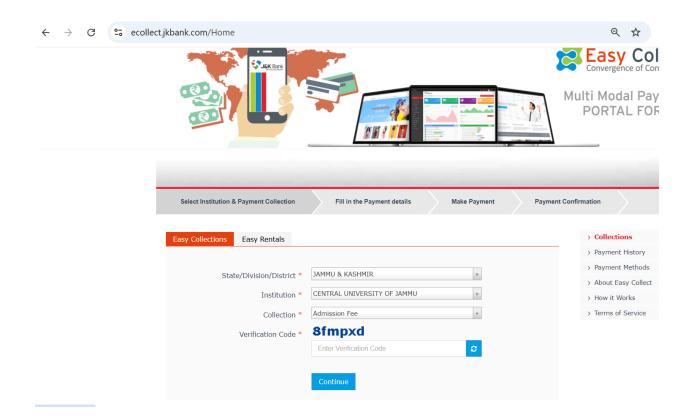
Step 2: Click on "I Agree" and proceed.

Step 3: On the next page, enter the details from drop down menu as below and proceed:

• State/Division/District: Jammu & Kashmir

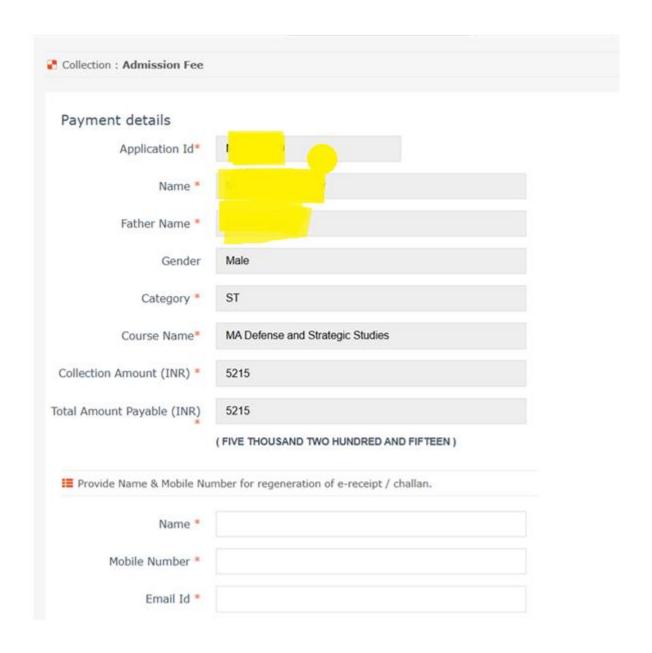
• Institution: Central University of Jammu

• Collection: Admission Fee



Step 4: On the next page, enter the roll number issued to you during the entrance test and click on "Retrieve Details".

Step 5: Your Details will be automatically fetched, you must confirm the same, enter name, mobile number, email ID and proceed ahead with the payment.



Step 6: Keep record of the payment made by downloading the payment receipt.